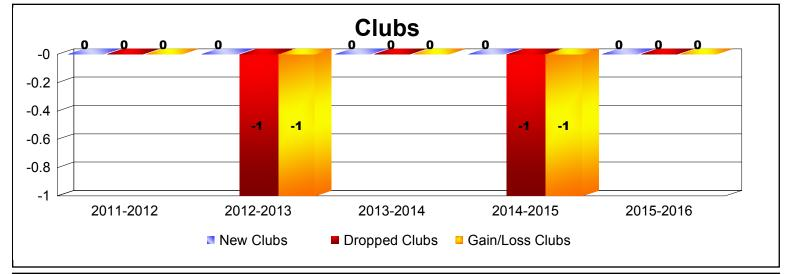
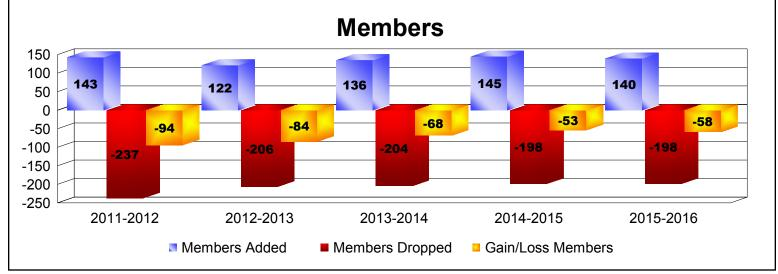
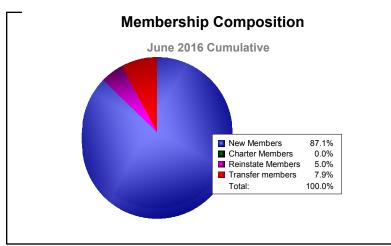
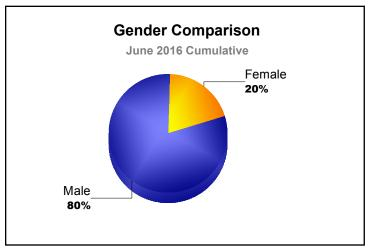
District 108IA3 As of June 2016 Cumulative

Year	New Clubs	Dropped Clubs	Gain/ Loss Clubs	New Members	Charter Members	Reinstate Members	Transfer Members	Total Member Added	Total Members Dropped	Gain/ Loss Members
2011-2012	0	0	0	119	0	7	17	143	-237	-94
2012-2013	0	-1	-1	106	0	8	8	122	-206	-84
2013-2014	0	0	0	117	0	3	16	136	-204	-68
2014-2015	0	-1	-1	110	10	9	16	145	-198	-53
2015-2016	0	0	0	122	0	7	11	140	-198	-58
Average	0	0	0	115	2	7	14	137	-209	-71









MBR0065 Page 1 of 1 9/15/2016 10:42:34AM